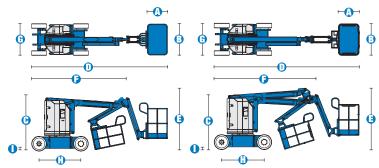


# **Specifications**



MODELS	<b>Z</b> ™-3	0/20N	Z™-30/2	20N RJ
MEASUREMENTS	US	Metric	US	Metric
Working height maximum*	36 ft	11.14 m	35 ft 2 in	10.89 m
Platform height maximum	30 ft	9.14 m	29 ft 2 in	8.89 m
Horizontal reach maximum	21 ft 5 in	6.53 m	20 ft 6 in	6.25 m
Up and over clearance maximum	12 ft 8 in	3.86 m	12 ft 8 in	3.86 m
Platform length	2 ft 6 in	.76 m	2 ft 6 in	.76 m
Platform width	4 ft	1.22 m	4 ft	1.22 m
Height - stowed	6 ft 6.5 in	2 m	6 ft 6.5 in	2 m
Length - stowed	16 ft 9 in	5.11 m	17 ft 5 in	5.31 m
Storage height	6 ft 10 in	2.08 m	7 ft 4 in	2.24 m
Storage length	11 ft 6 in	3.5 m	12 ft	3.8 m
Width	3 ft 11 in	1.19 m	3 ft 11 in	1.19 m
Wheelbase	5 ft 3 in	1.60 m	5 ft 3 in	1.60 m
Ground clearance - center	3.5 in	.89 m	3.5 in	.89 m

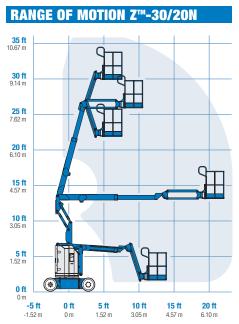
PRODUCTIVITY					
Lift capacity	500 lbs	227 kg	500 lbs	227 kg	
Platform rotation	180°		180°		
Vertical jib rotation	144°		144°		
Horizontal jib rotation	_		200°		
Turntable rotation	355° non-cont	355° non-continuous		355° non-continuous	
Turntable tailswing	zero		zero		
Drive speed - stowed	3.0 mph	4.8 km/h	3.0 mph	4.8 km/h	
Drive speed - raised**	0.68 mph	1.1 km/h	0.68 mph	1.1 km/h	
Gradeability - stowed***	35%		35%		
Turning radius - inside	5 ft 5 in	1.65 m	5 ft 5 in	1.65 m	
Turning radius - outside	10 ft 7 in	3.20 m	10 ft 7 in	3.20 m	
Controls	24 V DC propo	rtional	24 V DC propor	tional	
Tires - solid non-marking	22x7x17.75 in	.56x.18x.45 m	22x7x17.75 in	.56x.18x.45 m	

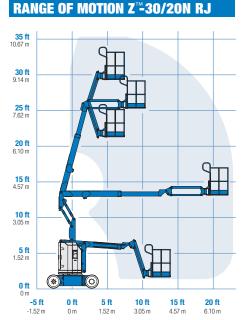
Power source	48 V DC (eight 6 V batteries 350 Ah capacity)		48 V DC (eight 6 V batteries 350 Ah capacity)	
Auxiliary power unit	24 V DC		24 V DC	
Hydraulic tank capacity	4 gal	15.1 L	4 gal	15.1 L

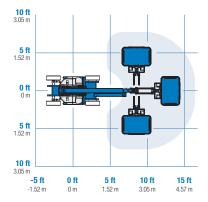
STANDARDS COMPLIANCE ANSI A92.5, CSA B354.4, CE Compliance, AS 1418.10, PB-10-611-03

- \* The metric equivalent of working height adds 2 m to platform height. U.S. adds 6 ft to platform height.
- \*\* In lift mode \*(platform raised), the machine is designed to operated on firm, level surfaces only. \*\*\* Gradeability applies to driving on slopes. See operator's manual for details regarding slope ratings.

  \*\*\*\* Weight will vary depending on options and/or country standards.







Z30NRJ 3.5K 0106E. Part No. 109357

# **Features**

# EASILY CONFIGURED TO MEET YOUR NEEDS

#### **PLATFORM**

• Steel 4 ft (1.22 m) (standard)

#### **JIB OPTIONS**

- 4 ft (1.22 m) jib boom
- 4 ft (1.22 m) horizontal rotating jib boom

### **POWER**

• 48 V DC power source

#### **DRIVE**

• 2WD

#### TIRE

Solid rubber non-marking

## **STANDARD FEATURES**

#### **MEASUREMENTS**

#### Z™-30N

- 36 ft (11.14 m) working height
- 21 ft 5 in (6.53 m) horizontal reach
- 12 ft 8 in (3.86 m) up and over clearance
- Up to 500 lb (227 kg) lift capacity

#### Z™-30N RJ

- 35 ft 2 in (10.89 m) working height
- 20 ft 6 in (6.25 m) horizontal reach
- 12 ft 8 in (3.86 m) up and over clearance
- Up to 500 lb (227 kg) lift capacity

#### **PRODUCTIVITY**

- 4 ft (1.22 m) jib boom with 144° working range
- Self-leveling platform
- Hydraulic platform rotation
- Fully proportional controls
- Drive enable
- AC power to platform
- Horn
- Hour meter
- Tilt alarm
- 355° non-continuous turntable rotation
- · Zero tailswing and front arm swing
- Sep-Ex drive system

### **POWER**

- 48 V DC deep cycle battery pack
- 24 V DC auxiliary power
- 25 Amp 48 V battery charger



# **OPTIONS & ACCESSORIES**

#### **PRODUCTIVITY**

- · Platform swing gate
- Half mesh platform inserts with swing gate
- Air line to platform
- Deluxe aircraft protection package
- Tool tray
- Fluorescent tube caddy
- Pipe cradle (pair)
- Alarm package
- Panel cradle package\*
- Platform work lights
- Lockable platform control box covers
- \* Available on select models

### **POWER**

- EE rating
- Battery charge indicator (BCI)
- Low voltage interrupt with BCI

### **Genie United States**

18340 NE 76th Street P.O. Box 97030 Redmond, Washington 98073-9730

Telephone **(425) 881-1800**Toll Free in USA/Canada **800-536-1800**Fax (425) 883-3475

### **Genie Europe**

The Maltings Wharf Road Grantham NG31 6BH U.K.

Telephone **+44 (0)1476 584333** Fax +44 (0)1476 584334

Email: infoeurope@genieind.com

# **Distributed By:**

For further information, please contact your local distributor or the Genie Industries sales office listed. Product specifications are subject to change without notice or obligation. The photographs and drawings in this brochure are for illustrative purposes only. Refer to the appropriate Operator's Manual for instructions on the proper use of this equipment. Failure to follow the appropriate Operator's Manual when using our equipment or to otherwise act irresponsibly may result in serious injury or death. Prices and specifications subject to change without notice. The only warranty applicable is the standard written warranty applicable to the particular product and sale. Genie makes no other warranty, expressed or implied. Products and services listed may be trademarks, service marks or trade-names of TEREX Corporation and/or its subsidiaries in the USA and other countries and all rights are reserved. Copyright © 2006 Genie Industries, Inc. "Genie" is a Registered Trademark of Genie Industries, Inc. in the USA and many other countries. Genie is a TEREX Company.

Z30NRJ 3.5K 0106E. Part No. 109357 www.genieindustries.com